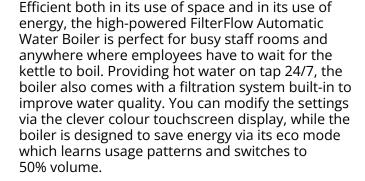


LINCAT FILTERFLOW COUNTER-TOP AUTOMATIC FILL WATER BOILER - W 250 MM - 4.5 KW

MODEL: EB4FX







PRODUCT OPTIONS AND ACCESSORIES

- DP10 DESCALER POWDER
- BR55 EB3FX AND EB4FX WALL BRACKET
- FC04 EBFX WATER FILTER FROM 2015
- EBHF01 Lincat EB Hands Free Tap Adaptor

PRODUCT FEATURES

- Higher power model delivering an increased output per hour compared to the EB3FX
- Narrow 250mm footprint saves valuable counter space without compromising capacity or performance
- Built-in water filtration system improves water quality and reduces scale build-up. High volume, easy change FilterFlow cartridge
- Easily operated from a large, colour touchscreen display. Menu navigation is quick and easy with the temperature and timer simple to adjust
- Eco setting reduces the volume of boiling water by 50% for quieter periods. The intelligent predictive eco setting learns usage patterns and switches between eco mode and standard mode to deliver the required hot water output in the most economical way
- 7-day timer allows the boiler to be programmed to switch off overnight or at weekends to conserve energy
- Enhanced diagnostics identify possible causes. The on screen diagnostic information will enable the engineer to identify the parts needed and repair your water boiler at first visit







LINCAT FILTERFLOW COUNTER-TOP AUTOMATIC FILL WATER BOILER - W 250 MM - 4.5 KW

MODEL: EB4FX

| WEIGHTS & DIMENSIONS | |
|----------------------|---------|
| Width | 250 mil |
| Depth | 525 mil |
| Height | 596 mil |
| Weight | 13.4 kg |

| SHIPPING DETAILS | |
|----------------------------|-------------------------|
| Ship Width | 69.5 cm |
| Ship Depth | 36.6 cm |
| Ship Height | 53 cm |
| Ship Weight | 14.74 kg |
| Number of Shipment Parcels | 1 |
| Shipping Origin Zip Code | LN6 3QZ, UNITED KINGDOM |
| Quick Ship Product | No |
| Returnable Item | No |

PRODUCT CERTIFICATIONS



| ENERGY SPECS | |
|----------------------------|-------------|
| Primary Energy Source Type | Electricity |
| Electrical Amps | 20 |
| Electrical Voltage | 230 volts |
| Electrical Watts | 4500 |
| Electrical Phase | Single |
| Kilowatts | 4.5 kW |

| 1 |
|------------------|
| Direct Hardwired |
| Hardwired |
| Not Applicable |
| No |
| Yes |
| |

| ADDITIONAL SPECIFICATIONS | |
|---------------------------|------------|
| Capacity Volume | 15 l |
| Control Type | Electronic |
| Dispense Actuation Method | Lever |
| Drip Pan | Yes |
| Hourly Hot Water Output | 45 l |
| Hourly Number of Hot Cups | 225 |
| | |

| Internal Filter | Yes |
|-------------------------|-------|
| Rapid Draw Off Hot | 11 |
| Rapid Draw Off Hot Cups | 55 C |
| Temperature Maximum | 98 °C |
| Temperature Minimum | 70 °C |

BIDDING SPECIFICATIONS

Bidding Specifications Not Available.

Lincat reserves the right to modify specifications or discontinue models without incurring obligation. Dimensions nominal.

Document Auto-Generated January 10, 2024



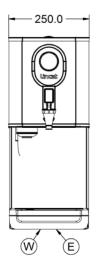


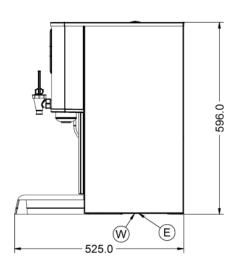


MODEL: EB4FX

TECHNICAL DRAWING







Lincat reserves the right to modify specifications or discontinue models without incurring obligation. Dimensions nominal.

Document Auto-Generated January 10, 2024

